Joseph Jacobelli ASIA'S ENERGY REVOLUTION

CHINA'S ROLE AND NEW OPPORTUNITIES AS MARKETS TRANSFORM AND DIGITALISE





Giuseppe (Joseph) Jacobelli

Managing Partner & Founder Asia Clean Tech Energy Investments



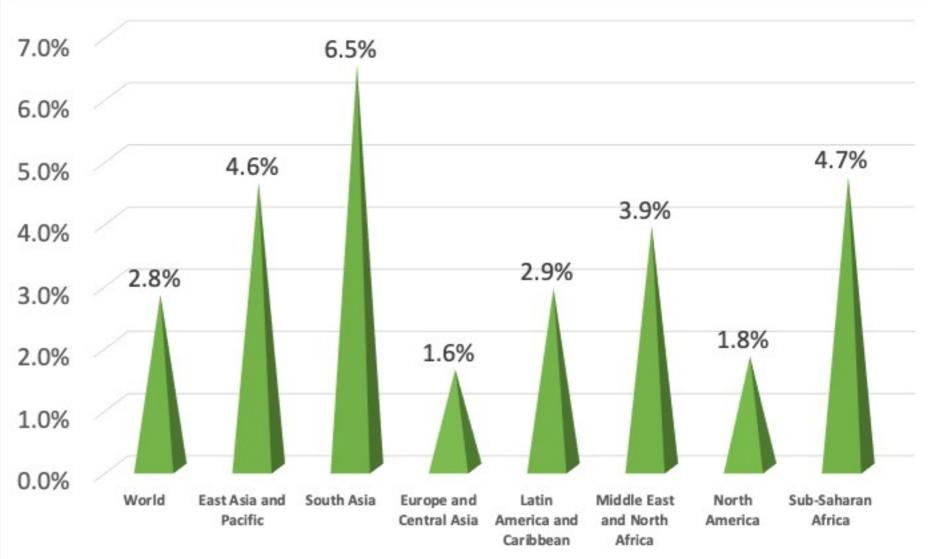


 \bowtie

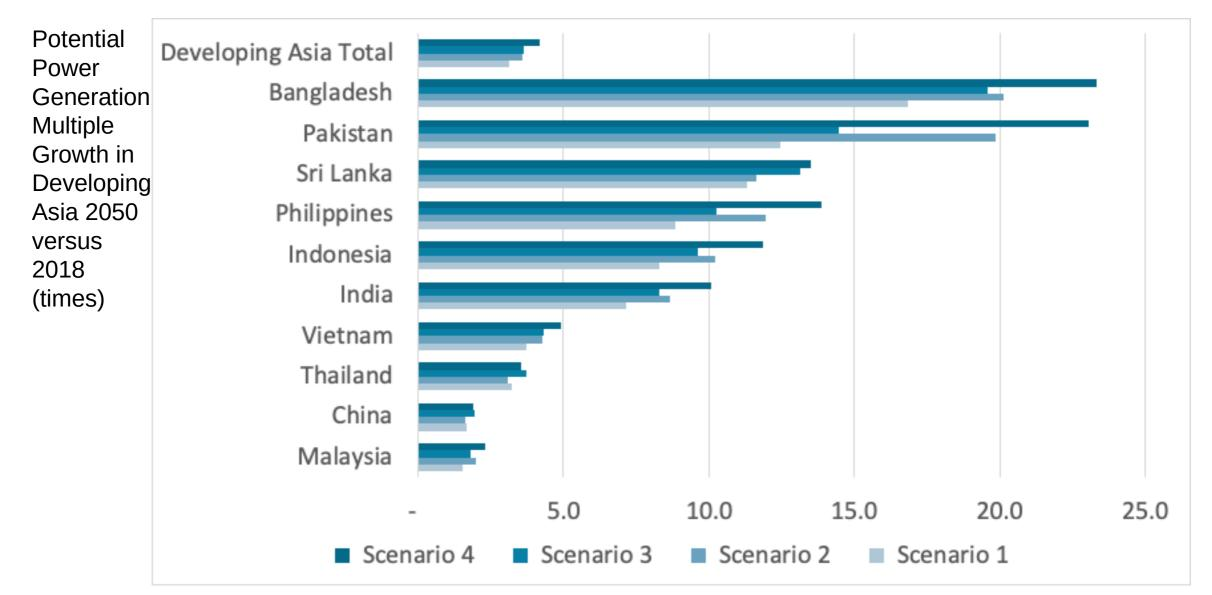
- https://www.linkedin.com/in/jacobelli/
- @JJenergy
- jjacobelli@asiacleantechenergy.com
- https://asiacleantechenergy.com/publications/

 $\ensuremath{\mathbb{C}}$ 2010 - 2021 Asia Clean Tech Energy Investments Company Limited. All rights reserved

World Average Annual GDP Growth 2000–2018.







Source: Global Change Data Lab (n.d.). World Population Growth. [online] Our World in Data. Available at: https://ourworldindata.org/search?q=world+population+growth [Accessed 6 June 2020]. BP (2017). Statistical Review of World Energy | Home | BP. [online] BP Global. Available at: https://www.bp.com/en/global/corporate/energy-economics/statistical-review-of- world-energy.html [Accessed 6 June 2020]. Estimates by author.

Status of Electric Power Market Reform in Key Asian Economies

	Reform	Reform Plans	No Clear Plans
Australia	\checkmark		
Bagladesh			\checkmark
Cambodia			\checkmark
China	\checkmark		
Hong Kong S.A.R.			\checkmark
India	\checkmark		
Indonesia		\checkmark	
Japan	\checkmark		
Laos			\checkmark
Malaysia		\checkmark	
Mongolia			\checkmark
Myanmar			\checkmark
New Zealand	\checkmark		
Papua New Guinea			\checkmark
Singapore	\checkmark		
South Korea		\checkmark	
Taiwan (China)		\checkmark	
Thailand		\checkmark	
Vietnam		\checkmark	

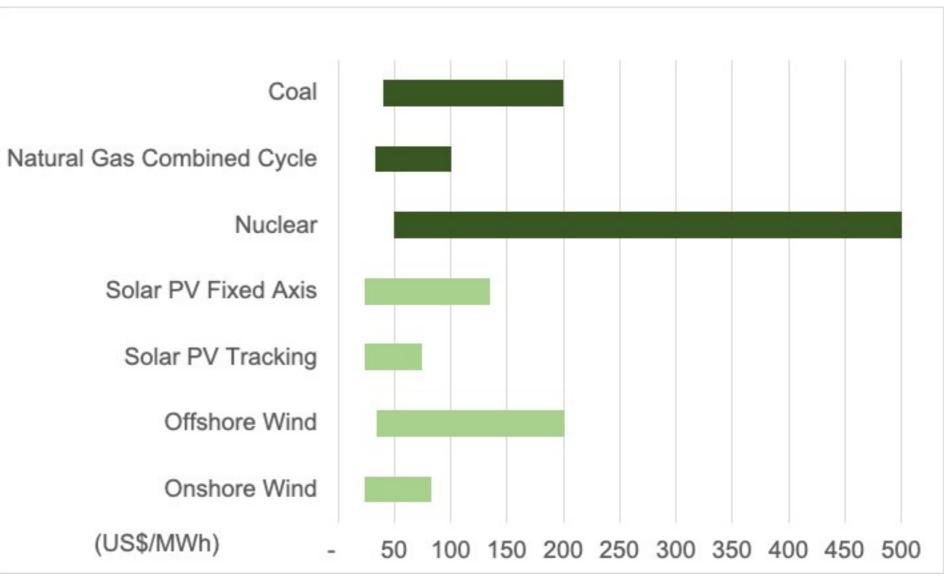


IRENA's Renewable Energy Forecasts			Transforming Energy Scenario		
		2018 - 2019	2030	2050	
	VRE Share in Generation	10.0%	35.0%	61.0%	
	Hydro	1,189	1,444	1,822	
	Pumped Storage	121	225	325	
	Solar	582	3,227	8,828	
	Wind	624	2,526	6,044	
	Total	2,516	7,422	17,019	

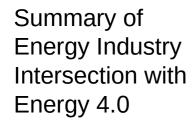


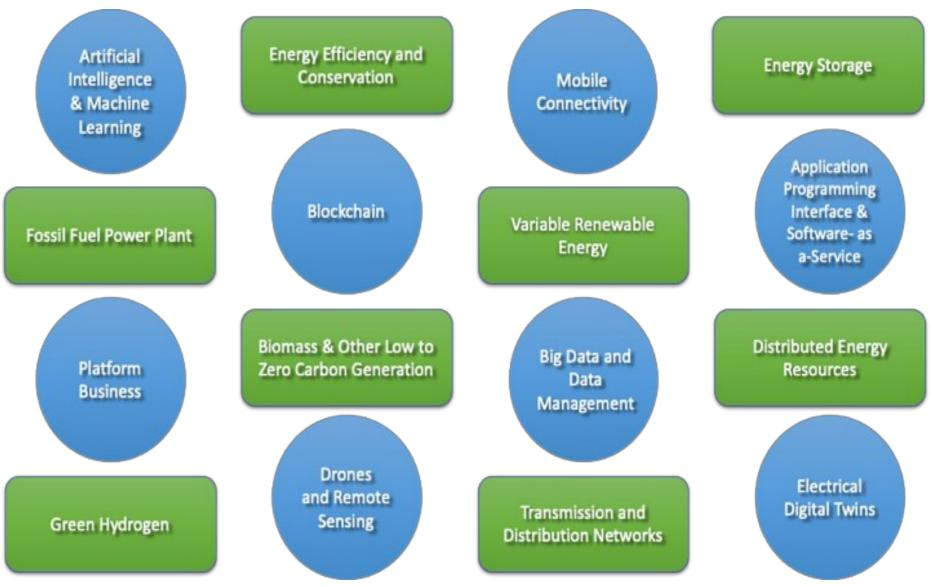
Source: IRENA (2020). Global Renewables Outlook: Energy transformation 2050. pp. 27, 29. [online] /publications/2020/Apr/Global-Renewables-Outlook-2020 [Accessed 25 September 2020].

Lazard's Cost of Energy Comparison – Unsubsidised Analysis



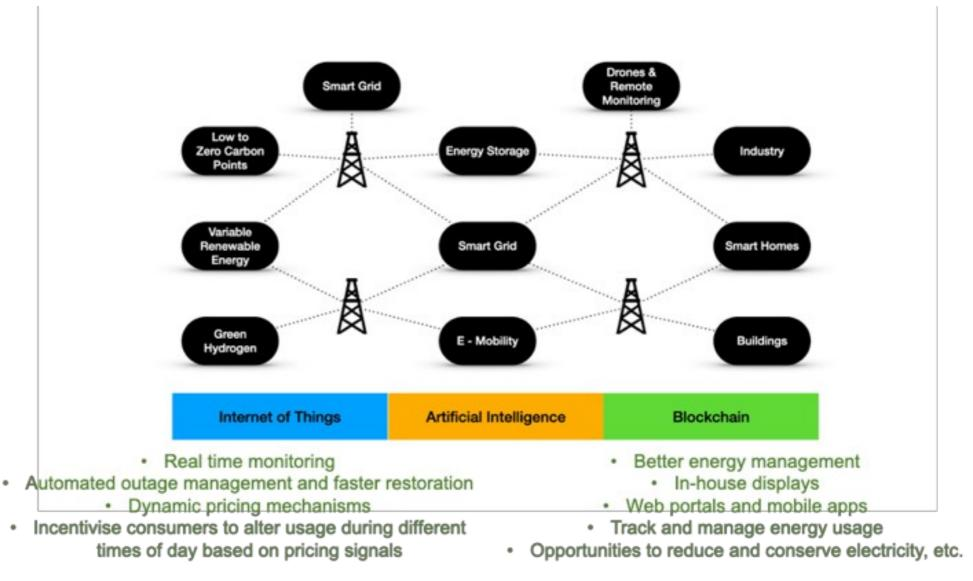






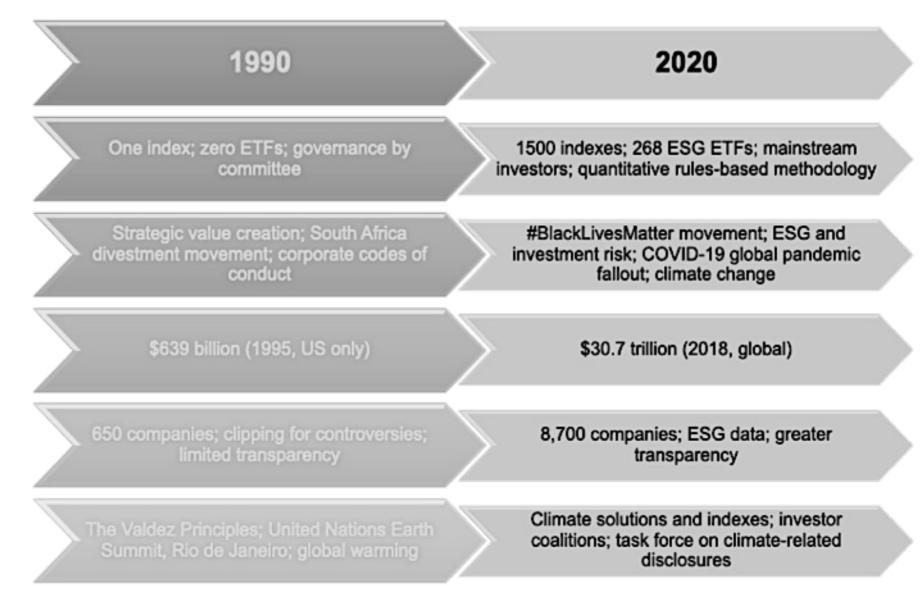


Schematic View and Some Features of Smart Grid





Thirty Years' Evolution of MSCI ESG Indexes





The contents of the book are solely of a general nature and shall not be construed as or relied upon in any circumstances as professional, targeted financial, or investment advice or be considered to form part of any offer for sale, subscription, solicitation, or invitation to buy or subscribe for any securities or financial products. The author may have owned in the past or may currently own or may own in the future one or more securities and other financial instruments mentioned in this book. You should obtain the assistance of a professional for advice on investments, tax, the law, or other professional matters before reliance is placed upon any content in this book. The author has made best effort to ensure that the information provided in this book is accurate as of November 2020, however the author does not give an explicit or implied assurance or guarantee in respect of the accuracy, reliability or completeness of the information.

© 2010 - 2021 Asia Clean Tech Energy Investments Company Limited. All rights reserved